ARCONA CAPITAL

REAL ESTATE IN VESTMENT MANAGEMENT

General Meeting

Arcona Property Fund N.V.

26 June 2024 | 15:00





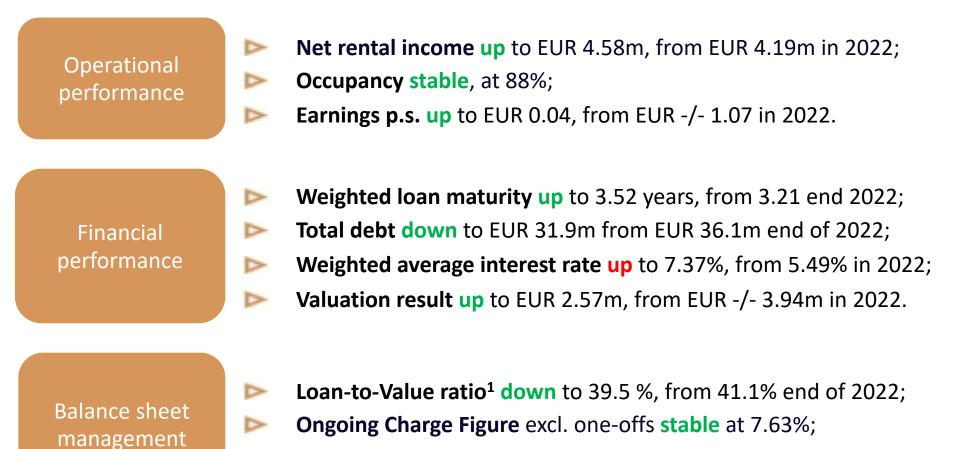
- 1. Opening
- 2. Report of the management board for the 2023 financial year
- 3. Current matters
- 4. Update Monetisation process
- Adoption of the annual accounts for 2023 and allocation of the result; [voting item]
- Discharge of the Management Board [voting item]
- Discharge of the Supervisory Board
 [voting item]
- 8. Any other items
- 9. Closure

1. Opening





- Generated over EUR 2.85 million sales from the Boyana project;
- Secured significant lease extensions in Poland, boosting asset value;
- Distributed gross EUR 0.1765 (net EUR 0.1500) per share to shareholders;
- Adopted a new monetization and incentive framework;
- Strategic refinancing of the Czech portfolio by UniCredit.



Sales: Non-core asset sales: EUR 2.9m.



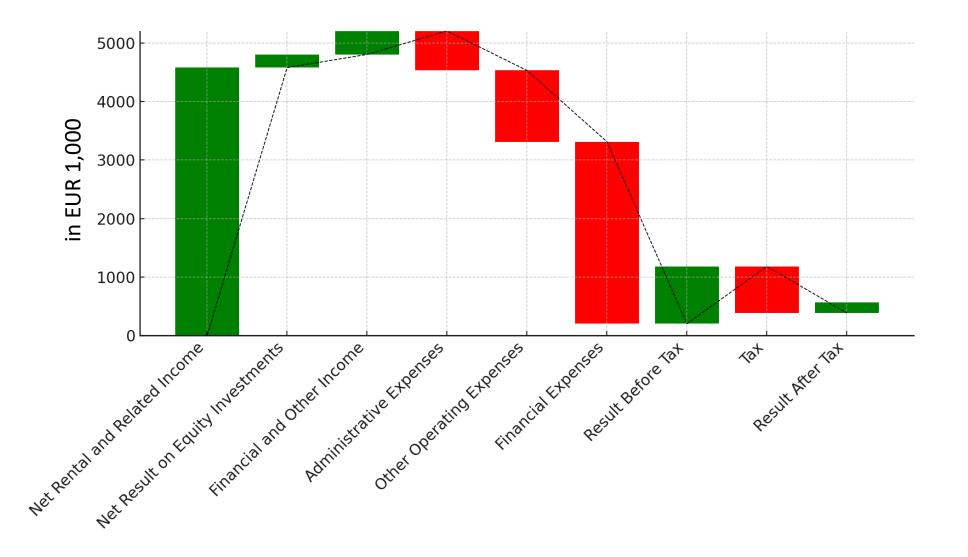
Assets (in EUR 1,000)	31-12-23	31-12-22	Liabilities (in EUR 1,000)	31-12-23	31-12-22
Land and buildings	72,656	73,183	Share capital	41,962	43,112
Other assets	995	1,022	Revaluation reserve	7,683	7,911
Deferred tax	-	432	Other reserves	8,314	10,230
Fixed assets	73,651	74,637	Retained earnings	-/- 12,563	-/- 14,738
			Equity	45,396	46,515
Assets held for sale	5,253	6,777			
Other current assets	2,386	4,065	Bank loan	6,956	17,213
Cash and liquidity	2,382	4,740	Deferred Taxation	3,804	3,567
Current assets	10,021	15,582	Long-term debt	10,760	20,780
			Bank loan	24,896	18,912
			Other short-term debt	2,620	4,012
			Short-term debt	27,516	22,924
Total assets	83,672	90,219	Total equity & liabilities	83,672	90,219

2. Report FY 2023 | Income statement



(In EUR 1,000)	2023	2022	delta
Operating rental and service income	9,084	8,598	+ 486
Operational and service costs	4,502	4,407	+ 95
Net rental income	4,582	4,191	+ 391
Net sales and valuation result	779	-/- 4,645	+ 5,424
Other (financial) income	401	775	-/- 374
Total operating income	5,987	321	+ 5,666
Total operating expenses (costs)	1,894	2,053	-/- 159
Net result before financing costs	4,093	-/- 1,732	+ 5,825
Financing charges	3,113	2,208	+ 905
Result for tax	980	-/- 3,940	+ 4,920
Тах	797	410	+ 387
Result after tax	183	-/- 4,350	+ 4,533

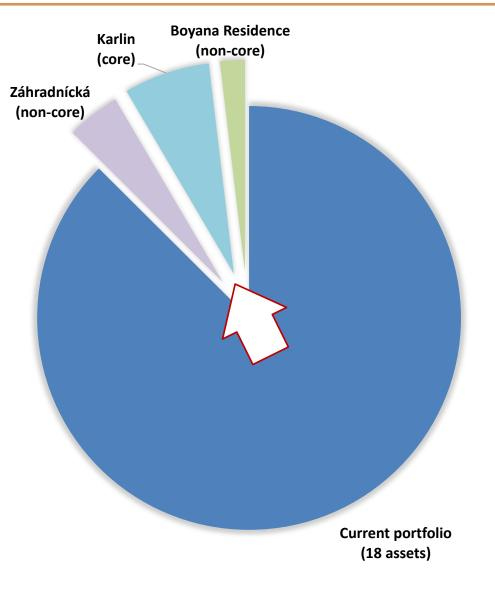
2. Report FY 2023 | Income statement waterfall



CAPITAL

3. Current matters | Recent sales





ARCONA CAPITAL

3. Current matters | Sale of non-core asset Záhradnícká



- Sales contract signed on 12 June 2024;
- Sale price is EUR 3.8 million (~ valuation 2023);
- Half of proceeds will be used for installing bank;
- Sale expected to be finalized in July (1^e sale);
- Asset has taken several years to sell due to mixeduse and shared ownership;
- Part of proceeds will be used for reverse bookbuilding.



- ⊳ Záhradnícká 46, Bratislava
- 59 parking places
- 3,755 m² lettable area



3. Current matters | Sale of Boyana Residence



- The Fund contracted to sell the remaining assets of Boyana Residence for EUR 1.59 million;
- The sale expected to be finalized in August (2^e sale);
- Apartments were reconstructed and sold above 2023 valuation level;
- Part of the proceeds will be used to install loans on NV-level and to fund the reverse bookbuilding programme.



- 📂 Boyana Residences
- ▶ 22,440 m² plot
- Residential apartments





Sales contract signed on 12 June 2024;

- Sale price was CZK 160.5 million (EUR 6.5 million), 5% above valuation;
- CZK 71 million will be used for instalment on loan;
- Sale expected to be finalized in Sep/Oct;
- Asset sold because no valued can be added;
- Part of proceeds will fund reverse book building and will be used for instalment of NV-loans.

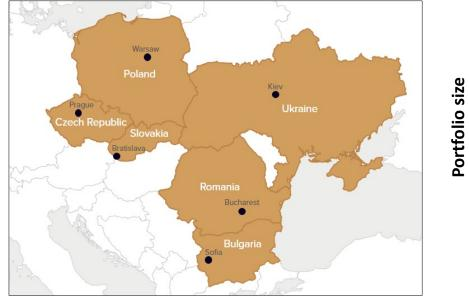


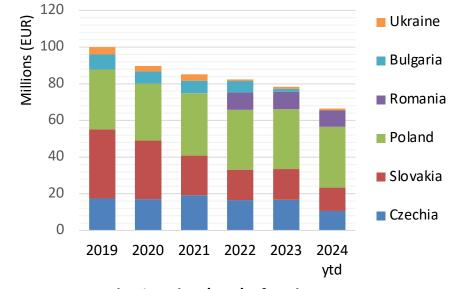
- 📂 Prvniho pluku 621, Prague
- 35 parking places
- 4,245 m² lettable area



3. Current matters | Portfolio Overview







Total Fair Value (TFV) of real estate

Country	Number of assets	% of Total Fair Value	
Poland	11	49.7	contains 3 non-core assets
Czechia	2	15.8	
Slovakia	1	19.2	
Ukraine	2	1.4	2 non-core assets
Romania	2	13.9	
	18	100.0	_



- Assets: Three leasehold supermarkets with a combined appraised value of EUR 6.7 million;
- **Financing:** Part of proceeds allocated for installing EUR 2 million loans;
- Sales challenges: leaseholds less liquid than freeholds, despite high occupancy.



216 Legionow St., Torun	
Туре	Retail
Rentable Surface (in sqm)	2,229
Occupation Rate (in %)	100.0
Fair value (in EUR)	3,210,000



20 Grzymały Siedleckiego St., Bydgoszcz		
Туре	Retail	
Rentable Surface (in sqm)	1,793	
Occupation Rate (in %)	100.0	
Fair value (in EUR)	1,330,000	



107 Kardynala Wyszynskiego St., Lodz		
Туре	Retail	
Rentable Surface (in sqm)	1,609	
Occupation Rate (in %)	85.9	
Fair value (in EUR)	2,190,000	

Last 6 months overview

- Property Sales: EUR 13 million from properties in Prague, Bratislava and Sofia.
- Strategic sales: Packaged deal executed for a property facing individual sale challenges, notably Zahradnická, Bratislava.
- Project sales in Bulgaria: Major (final) part sold to a commercial entity and several apartments individually.
- Share price: Increased from EUR 4.60 to EUR 6.15 per share, reacted positively on PR of 12 June.

Next 12 months outlook

- Continued sales programme: Aiming to sell an additional EUR 25 27 million in assets, focusing on both non-core and high-value core properties.
- Reverse bookbuilding: Ongoing programme to support asset liquidation.

Strategic asset sales and portfolio optimization

- 1. Finalize the sale of assets in Bulgaria, Slovakia and Czechia to enhance cash reserves and refine the portfolio structure.
- 2. Improve occupancy in Polish and Slovak offices to enhance financial performance and sales prospects in those countries;
- 3. Offer core and non-core assets to the market and continue with ongoing sale negotiations;
- 4. Initiate a reverse book building process using a portion of the net proceeds from the sales in Czechia and Slovakia.



Interest rate trajectories:

2024 is perceived to have reached the peak of the current rate cycle, leading to eased loan conditions, which enhances net financial returns and improves market sentiment.

Disposal programme of non-core assets and core-assets at their peak:

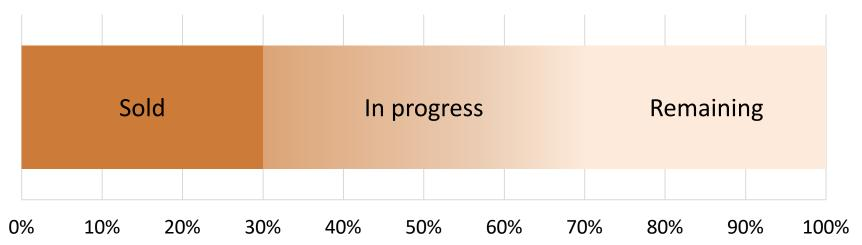
- <u>Disposal of non-core assets</u>: The disposal program for non-core assets will continue, as part of the monetization strategy aimed at generating net proceeds from asset sales over the next 12 months.
- <u>Operational performance</u>: We expect strong operational performance, characterized by high occupancy levels and rising rents.



- Q3 2024: Finalization of multiple sales and initiation of reverse book building programme <u>after proceeds of a second sale are received</u>;
- Q4 2024: Continued sales of non-core assets in Poland, Romania and possibly Ukraine, and preparation for market offering.
- **Q1 2025:** Further sales of (non-)core properties and return money to investors.

4. Update Monetisation process | Timeline

- At 6 months (one-third of the process), approx. one-third of target assets are sold.
- Several assets held for sale, with new ones being prepared.
- Progress is being made in increasing occupancy, which supports potential sales.
- As at month 6:





- A Tender Offer (reverse bookbuilding) is a method where a company buys back shares from shareholders within a predetermined price range. This specific tender aims to streamline share buyback efficiently, balancing market prices with shareholder interests.
- ABN AMRO acts as the agent, aggregating offers and buying shares at the lowest price possible, known as the Clearing Price.
- The offer is open for a predetermined period and may be conditional on receiving tenders for a minimum number of shares.



- Minimum Price (M): Normally 10% above the company's VWAP (Volume Weighted Average Price) in the 5 trading days preceding the start of the offer;
- Maximum Price: Based on a premium to certain reference points, price to be determined;
- Price steps: Shareholders can specify prices in EUR 0.10 increments between the minimum price and the maximum price;

<u>Details</u> will be shared by a press release when the proceeds of the sales are in the account of the Fund.

Procedure:

- Submission: Shareholders must place orders via their banks or brokers to ABN AMRO, acting as the tender agent.
- Duration: The offer remains open for a specified period.

Order acceptance hierarchy:

- 1. <u>Minimum price (M)</u>: All shares tendered at the minimal price;
- 2. <u>Strike price</u>: Tenders at specific price points (e.g., M+0.10, M+0.20);
- 3. <u>Below clearing price</u>: Shares tendered below the clearing price
- 4. <u>Pro rata</u>: Additional shares at the clearing price are accepted proportionally.



<u>Event</u>	<u>Days</u>	<u>Description</u>
Opening date	Т	Tender offer opens
Closing date	T+20 BD	Tender offer closes
Announcement date	T+21 BD	The Fund announces the number of shares repurchased, the Clearing Price, and the allocation as soon as reasonably possible following the Closing Date but no later than three business days (BD) thereafter.
Settlement date	T+23 BD	Payment to shareholders whose shares are accepted by the Fund will take place no later than three BD after the Fund announced that it repurchased the allocated shares under the Tender Offer.



Voting item

The Management Board proposes to adopt the annual accounts of Arcona Property Fund N.V. for 2023 and to add the result to the reserves.



Voting item

Discharge from liability of the Management Board for its management.



Voting item

Discharge from liability of the members of the Supervisory Board for their supervision.





Disclaimer:

This presentation, sourced from APF's financial reports and press releases, does not replace these documents' full content. It is crucial to view the data, management's remarks, and graphs as interconnected parts of a whole. Note that it may contain management's forwardlooking statements, subject to uncertainties and risks, which could lead to significant discrepancies between expected and actual results.



- Arcona Capital Fund Management B.V.
- ⋗ 🛛 De Entree 55
- 📂 1101 BH Amsterdam
- T: +31(0)20 82 04 720